



Airclean Ltd, Bays 2 & 3 Pattenden Lane, Marden, Tonbridge, Kent, TN12 9QS Tel: 01622 832777 Fax: 01622 832507


0 & M INSTRUCTION 1913 Ozone Odour Control System






Safety

Only competent persons should undertake any work on or with these units and be familiar with all instructions prior to starting these works. Read in conjunction with technical specification sheet.







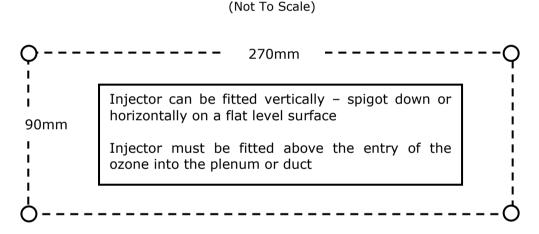
absoʻlair HEPA FILTERS & Airclean Ltd, Bays 2 & 3 Pattenden Lane, Marden, Tonbridge, Kent, TN12 9QS Tel: 01622 832777

Eax: 01622 832507

Set Up and Installation

- 1. Select where the ozone will be injected into the extraction system (canopy plenum or nearest ductwork), cut a 100mm hole and fit a 100mm spigot. Connect spigot to the ozone injector unit using 100mm tube, cut to length to prevent sagging and secure each end.
- 2. Mount control panel unit on wall or riser duct as close to ozone injection point. Drill 6mmØ hole in extract ductwork and secure push-on pitot tube to the ductwork - position before the extract fan so that the pressure switch operates under a negative pressure. Run the clear plastic tube between the push-on pitot tube and the pressure switch connection on the unit.
- 3. Connect to 1 off 240V\1 phase power supply per injector. Connect the control panel to the injectors with the cables provided, starting with socket $10\20$ up to $70\80$ as required.
- 4. Turn the power on to the injectors and control panel; the injectors with be activated when the extract fan is started.

Fixing Instructions



WARRANTY

The system is covered by a full one-year manufacturer's warranty from the date of registration.

MAINTENANCE

A six-monthly maintenance should be carried out by an accredited engineer. No operator maintenance is necessary.

Maintenance schedule to include visual inspection of all indicator lamps, cleaning of generator ceramic plates, cleaning of air pressure breather pipe, checking of the calibration of the control panel,

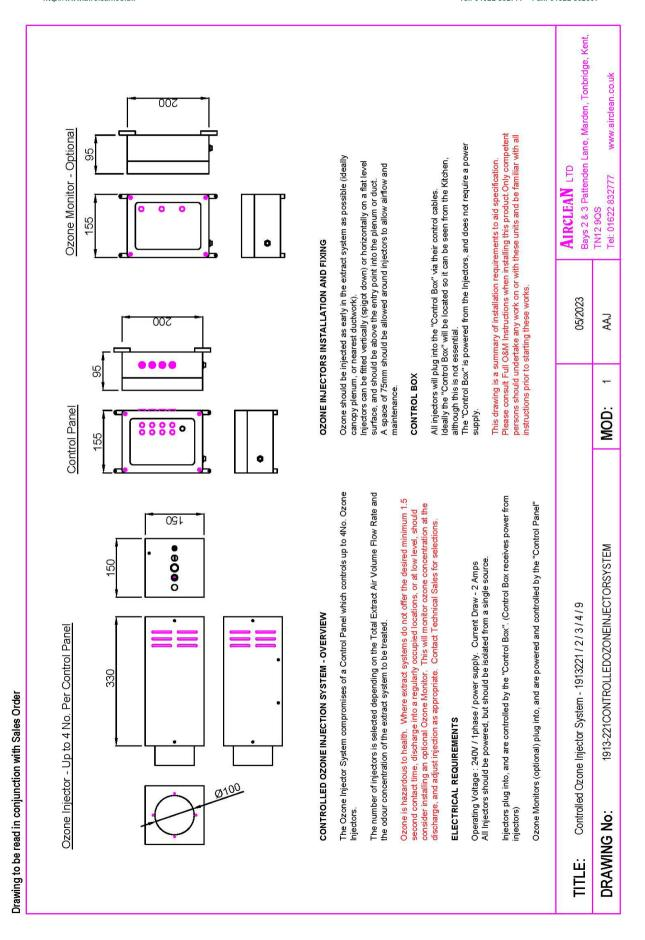
SPARES PACK

A full spares pack is available from Ecovery Innovations

TO ACTIVATE THE WARRANTY ON THIS PRODUCT PLEASE REGISTER AT: www.ecoveryinnovations.com/warranty-registration







E&OE Page 3 of 4





Airclean Ltd, Bays 2 & 3 Pattenden Lane, Marden, Tonbridge, Kent, TN12 90S Tel: 01622 832777 Fax: 01622 832507

